

# **Comparison of the Effect of Boiled Cotton Swabs, Alcohol Swabs and Without Swabbing on Skin Infection before an Injection**

#### Arihant chhajer<sup>1</sup>

<sup>1</sup>B.Tech, Biotechnology, Jaipur National University, Jaipur, Rajasthan <sup>1</sup>arihantmparcs@gmail

*Abstract-* Skininfection is a type of infection that can be caused by bacteria, fungus, viruses or parasites. Nowadays, the world is going through a critical time which has affected the people in many ways and therefore, the people need to take care of their health and health-associated problems to protect the price and time perioddeprived of compromising well-being. For the treatment of skin related infections, the medical professional's uses injections in order to make the patient comfortable and safe. Recommendations about the need to use alcohol before injection of the vaccine are contradictory and based on proof at low rates. Alcohol is often utilized to preserve the skin due to injections throughout time to prevent diseases induced by bacteria throughout the skin when inserted inside tissue. Alcohol was displayed to be effective disinfectant, minimizing the amount of bacteria covering skin through 47-91 percent. Until infusion, the customer's skin is usually cleaned by clearly soiled or filthy cleaning of the wound. It is needless to swab the treated skin before injecting. Use safe, singular-use swab that retain product-specific prescribed contact period if rinsing is for an antibacterial use. Therefore the idea of preparation for the injection site came into effect, but there are different recommendations for preparation of the skin before injection leaving nurses in confusion, and they took up the present analysis.

Keywords-Alcohol, Antiseptic, Disinfectant, Skin infection, Swabbing, Treatment, Vaccine

## **1. Introduction**

Various health authorities around the world have detailed recommendations outlining best methods for administering vaccines. For certain nations, for example Canada, this policy involves pre-injection washing of the skin with alcohol. Alcohol skin washing is a mutual practice resulting because alcohol's proven efficacy Injections seem to be greatest common health-care processes undertaken annually by clinicians at an estimate of 16 billion administrators, as by the World Health Organisation (WHO) as well as the Safe Injection Global Nets (SIGN) in declining skin bacterial levels extrapolated, indicating a reduced danger of skin diseases[1]. Over the course of childhood vaccine programs approximately 1 billion injections are issued annually[2].

The skin becomes assumed to have been contaminated by microbes ingested by an injecting syringe into the bloodstream, may cause pathological changes.Based on this premise, medical students are instructed to have skin prepared by trainee physicians, nurses and patients Prior washing via an antiseptic throughout the injection area to minimize infection [3].Since about the 19th century, liquor swab (70 % isopropylated), which is an extremely effective and also the oldest satirical anti-septic, was used to organise skin prior to surgery. Alcohol would be utilized to kill the majority of pathogenic cells and yet does not have an impact on fungal bacteria's according to Willium besides his colleagues. when used[4].

The WHO The advice is focused on existing investigation that does not find evidence of contamination whenever sub-cutaneous insulin shots fail to clean alcohol surface. NO alcohol benefit is reported in four further trials, including vaccinations for intramuscular, intradermal besides subcutaneous injections. Cook has recently conducted 1,010 research studies and released articles about cellulitis including 360 reports of infectious abscess following immunisation and suggested more randomised trials to examine the issue. [5]. The new health care system is profoundly involved in reducing unnecessary tests, therapies, and procedures, as exemplified by the American Board of Internal Medicine's (ABIM) SelectingIntelligently campaign.

A comprehensive systematic review extensively analysed paediatric medical overuse behaviours and outlined the related Patient expenses and danger of injury. Exemption of alcohol from skin cleaning may be deemed excessive due to an influence on infectious skin. There's many possibly benefit(s) from removing alcohol swabs,



such as: (1) a decrease in resource consumption lead to reduced development time, as well as supplies;, and 3) reduction of pain due to alcohol monitoring in the tissue during injection[6].

It is supposed that the skin is expected to be infected with pathogens Pathological alteration can arise as the syringe is inserted into the bloodstream. This belief refers to the instruction of medical students, trainees' medical professionals, clinicians and clients to disinfect the skin for pre-injection through cleaning it using a certain kind of antiseptic to deter contamination at the injecting site. There's been proof then, though, that alcohol induces skin irritation. The suppression of real time vaccines can also cause alcohol. In cleaning up the injecting site the procedure of using boiling cotton to wash the vaccine was used. The most popular and preferred form is boil wet cloth for preparing the immunization site for injection[7].

In the Medical Officers' Immunization Handbook, It is proposed that the Govt. of India disinfect that one through a cleaning water swab as well as prescribe the vaccine unless the injection place is contaminated. Scientists from several years of age have asked the value of skin processing before administration of injection. Background research conducted via Dann at such a medical facility wherein over 5000 infections were made in patients aged 4-66 without skin processing. No locally or systemically infections were reported. It was therefore indicated that a nonsterile skin infection cannot be presented by the syringe. Another analysis was done by one of those experts of WHO with respect to injection associated infection protection. [8].

Swabbing of clean skin before injection was found to be unnecessary. Notwithstanding these outcomes; there's anabsence of study to create a solid prooffounded for skin cleansing before an intramuscular injection is administered. The use of alcohol swabs is a standard procedure for skin preparation before injection in hospitals. However, most organisations do not recommend vaccine alcohol swabing, and boiling swabing preparations skins for immunization[9]. The WHO has confirmed, however, that it would not utilize cotton balls placed on something like a multi purpose container, also PGIMER, the Chandigarh Infection management team, is also pointing out. The research was designed to measure the threat of localized skin infection through planning an injecting site at Advanced Paediatric Center, PGIMER, Chandigarh including boiled clean samples, alcohol samples and no specifically clean skin washing of DPT / combined vaccines for babies. [10].



Figure 1. Use of alcohol swab before and after injection

In the figure 1 it is shown that how the alcohol swab is used before and after the injection. This has shown first you have to clean the skin where you want to give the shot followed by the pinch and inserting the needle into the skin. After injecting the skin press an alcohol swab gently on the spot where the shot was given.



# 2. MATERIALS AND METHOD

An exploratory model was developed with three technique for the synthesis of the injecting site for the threat of infection also at injecting site. Inclusion circumstances were mostly for infant patients receiving DPT / cumulative vaccines in the environment of Immunization, Advanced Paediatric Centre, PGIMER, and Chandigarh. There were three approaches used before DPT / combination vaccines to prepare the injection site.

No specifically clean skin washing has been found. Between July-October 2014, a specimen of study was obtained using a full enumeration survey research. A location was prepared to injection with boiling cotton swab. This same sample set was 450 (150 per group) samples again for assessment. The vaccine has been allocated regularly, six days every week, each day. Random sampling is done per node. Any randomization procedure was applied alternate. Computers generated randomization quantities and were stitched throughout opaque packets. The skin processing procedures were dispersed on various days throughout the week prior of injecting.

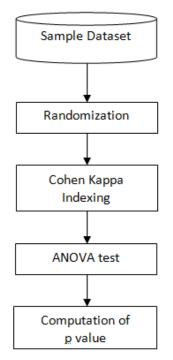
The instruments, i.e. routine and observational tests, and 3 skin preparation guidelines were designed and checked by professional nurses and paediatric specialists through review of the literature. Checklist of findings contained multiple signs suggesting local skin infection. The checklist had contained a total of 15 symptoms. Symptom severity was measured after immunization conferring to contrary events, and specific terminology needs for contrary events.

Grade 1 contamination means some evidence of gentleness even without heat or edoema or  $100.4 \degree$  F101.1  $\degree$  F and nodule as well as rash. Grade 2 contamination means some of the side effects-pain, edoema, lymphadenopathy or decreased mobility of the legs or persistent vomit including sickness 101.2- 102.0  $\degree$  F and cellulitis. Grade 3 infection indicates the occurrence of any of the 102.1- 104  $\degree$  F symptoms-abscess or fever.Inter-rater approach was used to test the reliability of the instruments. On the same subject two raters administered the same devices. The method has been tested on five subjects. The reliability of the inter rater was tested using the index Cohen Kappa. Kappa index was recognized to be accurate with 0.95.ANMs have been educated and trained in the application of three skin care methods procedural protocols. The parents were informed at first contact with the researcher about implementing the Interpretative questionnaire to identify signs of disease at the injecting site. The mom and dad' declarations are being inspected whilst asking the others to implement the evidence obtained and document the side effects whilst telephone.

The investigator then went to the house to verify reliability for findings from parents. Cohen Kappa has been measured for validity test. 60 random homes were visited and 55 agreements and 5 disputes were reached between the investigator and his kin. It was found that Cohen kappa is 0.913 that indicates good contractvia the p significance< 0.001. The statistics were gathered July-October 2014. Written permission was granted to the parents / custodians of every subject examinedInformation were analysed from the mother or father / guard utilizing interview plan. Their addresses and phone information were retrieved when their guardians were first called through vaccination. Underneath the guidance of the main prosecutor, ANM delivered DPT / Hybrid Vaccine using the three protocols.

The questionnaire was utilized to monitor for increased skin-infection since day 1 to 7, that is to say one week just until families subsidised. The parents walked telephone-wise out of the similar day to 7 day after vaccination and just before the infections ends and the unique sequence were registered. rendered using software SPSS 16.0. The data were analysed using statistics of concise and inferential type.Specific statistical methods were used such as central trend measurements, dispersion measurements, parametric evaluation proportions i.e. Tables have been used to evaluate ANOVA and replicate test ANOVA as well as the findings, diagrams and graphs.





#### Figure 2. Block diagram of proposed work

In the above dataset we have shown how the sample dataset pass through different steps, the randomization is applied and finally ANOVA test is perform to compute the results.

## **3. RESULTS**

The socio-demographic profile of infants is shown in Table 1. The subjects of the study had been distributed equally in each arm. Between the boiling wash arm with alcohol wash arm have been the most common topics below 4 months of age. 46 per cent of the research participants were below 2 months of age in the no swabbing arm as well as in the 2-4 month age range. All three of the arms had a higher proportion of males. The samples of the The research was performed between 1.93 about 8.17 kg, an average of 4.58 +1,323 throughout the boiling potter's arm, 1.90-7.63 kg in in the drunken swab 's hand and an average of 4,62  $\pm$ 1,322 kg throughout the swab 's hand, 2.10-7.95 kg throughout the pot 's non-swab 's hand prior to treatment. Both 3 arms were heterogeneous throughout age, gender besides weight. (Chi-square test p-value > 0.05).

	Table1: Socio dell	lographic outline of kids	10 = 450	
Sample	Approaches of injecting	X <sup>2</sup> df		
characteristics	Boiled wash (n=150) n Alcohol wash (n=150)		No Swabbing	p value
	(%)*	n (%) **	(n=150) n (%) ***	
Kid's age				
(months)				
<3	75 (51.7)	71 (45.7)	68 (45.0)	5.145
3-6	68 (45.0)	70 (45.6)	698(45.0)	4
>5	6 ( 3.4)	11 ( 6.8)	132(8.1)	0.277
Sex				0.549
Male	90 (60.0)	95 (64.6)	95 (65.0)	2
Female	60 (40.0)	55 (38.4)	55 (35.0)	0.747
Weight of child				
(kg)				
<2.61	8 ( 5.3)	9 ( 6.1)	5 ( 3.4)	5.976
2.61-4.61	73 (48.7)	65 (45.0)	61 (41.0)	5
4.62-6.61	56 (37.3)	62 (41.7)	63 (42.3)	0.241
>6.62	13 ( 8.7)	15 ( 9.4)	24 (14.4)	

Table1: Socio demographic outline of kids. N= 450	Table1: Socio	o demographic	outline of	° kids. N= 450
---	---------------	---------------	------------	----------------

Age (months): Average SD (series) - \* 1.96 ± 1.071 (1.12-8), \*\*2.35 ± 1.148 (1.11-5.31), \*\*\* 2.14 ± 1.226



(1.20-6.10),

Weight (kg): Average± SD (series) - \* 4.68± 1.343 (1.94-8.18), \*\*4.72 ± 1.332 (1.80-7.43), \*\*\* 4.43 ± 1.343 (2.20-7.85).

#### I. Socio Demographic outline of guardians:

Many parents had been educated over to and above the subordinate level. In most cases, The parent's average wealth in the boiled wash arm has been Rs.25007 $\pm$  23835.91 via a scope of rs.4000-150000, as well as nearly half of his fathers have been skilled. Whereas the salary scale throughout the secondary hand is rs.3000 to 10 000 also for median salary of the hand, the families earned total salary in rs. 3500-175 000 rs.25207 $\pm$  27727,36. Both classes have the same amount as parental status according to parent, and parental total salary (p > 0,05 for the chisquare trial). The groups were most of these groups, as well as the level of salary in the secondary hand is Rs. 20627 $\pm$  19083,81. or in some swabbing arm. The first dosage of it's vaccine was administered for each of its test subjects in all 3 test. The results shows the homogeneity of all three classes for vaccine type given and vaccine dose (p value > 0.05 as per chi-square test).

#### **II.** Symptoms stated by parentaltelephonically:

Nearly every subjects of the study had sickness on vaccination daythat was minimized to partial on first day. Throughout day of vaccination solitary intermittent crying was existing. Irritation, soreness, swelling occurred on the similar vaccination day, and reduced on first day. Some of (2.6 percent) focusses in the boiled swab arm had painless nodule formulation and resolved by 10th-25th day of vaccination. At the injection site, 2.0 percent of subjects throughout alcohol washedhand had developed unproblematic nodule and resolved it by the 15th - 20th day of vaccination. Though 0.6 per cent of subjects in no swabbing category had painless nodule that was resolved after vaccination by 25th day.

#### **III. Intensity Infection between Subjects:**

т

Table 2 equates infection severity between three preparation arms for the injecting site. 4.6 per cent of subjects had no infection on the day of vaccination, 78.6 per cent had Rating 2 infectionsbeisdes 16.6 per cent had rating 1 infectionsthroughout the boiled washedhand.While 2.6% had no infection in alcohol swab neck, 27.3 had rating 1 infections besides 70.0% had rating 2 infections.

Table 2: Intensity of infectionamong subjects. N=450					
Days	Intensity	Techniques of injecting site making prior to injection			χ2
	of	Boiled s	swab Alcohol	swab No swa	bbing /Fishe
	infection	(n=150) n (%)	(n=150) n (%)	(n=150) n (%)	r Exact
					df
					p value
Day 1	No infection	7 ( 4.5)	4 ( 2.5)	6 ( 4.2)	4.676
	Grade 1	25 (15.5)	41 (2763)	32 (21.2)	2
	Grade 2	118 (78.5)	106 (70.0)	113 (74.4)	0.087
Day 2	No infection	58 ( 45.3)	76 (50.1)	63 (41.0)	3.741
	Grade 1	81 ( 54.0)	71 (46.3)	85 (56.3)	2
	Grade 2	1 ( 0.5)	4 ( 2.5)	1 (0.7)	0.165
Day 3	No infection	140 (93.3)	147 (91.3)	136 (91.5)	1.840
	Grade 1	10 ( 5.5)	12 ( 8.2)	13 ( 8.7)	2
	Grade 2		1 ( 0.5)		0.413**
Day 4	No infection	145 (97.3)	145 (96.0)	148 (99.0)	1.129
	Grade 1	4 ( 2.5)	6 (4.2)	3 ( 2.2)	2
					0.677*
Day 5-	No infection	145 (97.3)	147 (99.0)	148 (99.2)	1.770
8	Grade 1	4 ( 2.5)	3 ( 2.1)	1 ( 0.7)	2
					0.547*

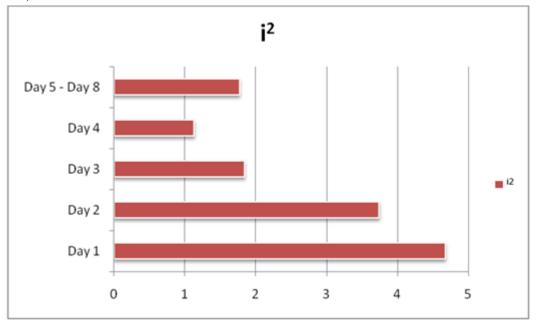
able 2: Intensit	y of infectionamon	g subjects.	N=450
------------------	--------------------	-------------	-------

\*Yates correction \*\*Fisher Exact

4.0 per cent had no infection in either swabbing arm, 21.3 per cent had rating 1 infections besides 74.6 per cent had rating 2 infections. Mostly on first day after vaccine, half of individuals seemed to have no infections, and by the next day virtually every subjects seemed to have no infections in the 3 arms. On the 7th day, 8 subjects had painless nodule that was resolved 10-25 days later. There has been no statistically

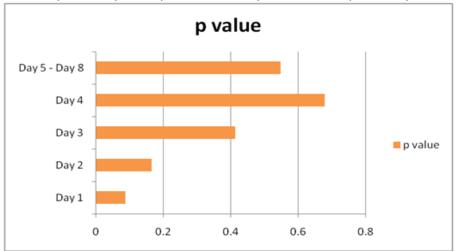


importantalteration between the 3 arms in the severity of the symptoms (p value>0.05 according to chi-square examination).



#### Figure 3. Contrast of i<sup>2</sup> value day wise

Figure 3 has shown the comparison of i2 value on the basis of days. Here we have take 5 days observation in which first four are the days from day 1 to day 4 and the last day is rest of the days from day 5.



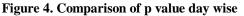


Figure 4 has shown the comparison of p value on the basis of days. Here we have take 5 days observation in which first four are the days from day 1 to day 4 and the last day is rest of the days from day 5.

#### IV. Compared of Localized Skin Infections Presence during hands vaccination:

There has been no statistically meaningful variations amongst, so between, these 3 arms, throughout the number of localized skin infections during week 0-7 (p value > 0.05 according to localized infection, according to day 0 to day 0) vaccine, during week 0, day 7 vaccinations, amongst 3 arms, eg. boiled cottons washes, alcohol washes and no substantially clean skin washing..

#### V. Localized skin infection contrast following injection site immunization:

Table 3 displays a Three weapons contrast cotton boiling swabs of alcohol but no specific clean skin swabbing for injection site preparation when infection occurs at the site of injection.Comparison of three research arms in pairs revealed that after vaccination between arms there's no statistically importance change in localized skin infections (p value>0.05 according to the Bonferroni as well as Dunnett T3 examinations).



r	isonoi pi esenceonocaninecti	omarter (acer	J • • • • •		
(A) local infection	at (B) local infections	at Mean	changes p	94%	Confidence
injection site	injection site	(A- B)	value*	<sup>c</sup> Interval	
				Lower	Upper
				Bound	Bound
Bonferroni					
Boiled cotton swabs	alcohol wash	.012	1.02	2 -0.035	0.055
	no washing	.009	1.02	2 -0.037	0.054
Alcohol wqash	no washing	002	1.02	2 -0.047	0.043
Dunnett T3					
Boiled cotton wash	alcohol wash	.011	0.9	5 -0.038	0.058
	no washing	.009	0.9	5 -0.034	0.054
Alcohol wash	no washing	002	1.02	2 -0.045	0.044

Table3:Comparisonof presenceoflocalinfectionaftervaccinationatinjectionsite	N= 460
---	--------

\*Repeated quantity ANOVA

#### VI. Management of Fever and Care of Injection site:

Almost all participants in the sample had antipyretics applied throughout the three limbs, because as parents claimed. In boiling swab forearm 43.1 percent was provided upwards of 3 doses. While there were over 3 dosage in swabs throughout the alcohol hand and 44.5% throughout the swabs in the hand in the alcohol swabs, 37.4% were provided. In terms of numbers of antipyretic concentrations and times of antipyretic treatment, there's no substantial statistical gap amongst the three weapons (p > 0.05%, according to chisquare test).

Few respondents used the ice (7.3%) in the injections site throughout all three sections to reduce tenderness and pain, and 2.0% of respondents used Vicks in boiling swab arm alone. There were no statistically meaningful variations among 3 arms in injections treatment site (p > 0.05 per chisquare exam) The submission was rendered for 2 days amongst these three testing weapons.

## 4. DISCUSSION

The most frequent injections carried out by clinicians globally are vaccinations. In order to ensure the safety of the vaccinations, the concept of an injector's preparation site was put into effect in order to use infection regulation. There's several protocols, enforced by different government departments, leaving the clinicians throughout the unclear condition with respect to whethe. The individual must not be infected by this type of vaccinations. It was thus undertaken with the intention to compare the likelihood of localized skin infections through cotton boiled, alconium washing and thus no clearly clean skin swabbings towards DPT. There are in particular very little data to indicate whether washing or washing at the injecting site will progress to either an infection. / combination vaccines among infants by preparing the injection site.

Although there are guidelines for delivering the injections, each health care provider always practices what they are comfortable with. Thus, three separate guidelines for the 3processes of skin readying were recognized to ensure the uniformity in administering the vaccine. The ANM's have been cultured and skilled to impliment the 3technicalprocedures. Re-demos were apprehended to safeguard the protocols were implemented correctly. Parents are the best observers for earliest identification of any changes in their infant. So the parents were informed at first contact about applying the observational list to recognise the signs of the infectionsbesides their hypothesis was confirmed.

The trail-up remained performed by phone to assess the signs of the infection utilizing the parent's observational list. There's previous research that demonstrate the efficacy of telephone follow-up. The efficacy of telephone follow-up to predict the community's risk of orthopaedic surgical site infection has been assessed and a successful method of detecting infection was identified after hospital discharge.

# **5. CONCLUSION**

The studies suggest that perhaps the induction of area of infection in 3 site preparations groups (i.e. cotton wipe, alcohol wash, and no simple, sterile skin washing) is unlikely to vary objectively. The concept behind skin preparation until injection became crucial to the avoidance of infection through washing it using an alcohol wash, as an antibacterial intervention, intradermal and subcutaneous injections with or without alcohol swab preparation.



# REFERENCES

- 1. Centers for Disease Control and Prevention, "Manual for the Surveillance of Vaccine-Preventable Diseases," VPD Surveill. Man., 2012.
- 2. J. Halbert, P. Kozarsky, J. Chiodini, N. Zwar, G. Brunette, and J. N. Zuckerman, "Vaccine-Preventable Disease," in Principles and Practice of Travel Medicine: Second Edition, 2013.
- 3. I. F. Cook, "Sepsis, parenteral vaccination and skin disinfection," Human Vaccines and Immunotherapeutics. 2016.
- 4. R. A. Khawaja, R. Sikanda, R. Qureshi, and R. J. M. Jareno, "Routine skin preparation with 70% isopropyl alcohol swab: Is it necessary before an injection? Quasi study," J. Liaquat Univ. Med. Heal. Sci., 2013.
- 5. S. Rebelo Pacheco, C. Abadesso, A. Monteiro, and A. Taddio, "Pain management during childhood vaccination injections in Portugal a call to action," Acta Paediatr. Int. J. Paediatr., 2016.
- 6. H. J. Clothier, G. Selvaraj, M. L. Easton, G. Lewis, N. W. Crawford, and J. P. Buttery, "Consumer reporting of adverse events following immunization," Hum. Vaccines Immunother., 2014.
- 7. H. Brody, "Choosing Wisely | Promoting conversations between providers and patients," ABIM Foundation, 2012.
- 8. E. R. Coon, P. C. Young, R. A. Quinonez, D. J. Morgan, S. S. Dhruva, and A. R. Schroeder, "2017 update on pediatric medical overuse a review," JAMA Pediatrics. 2018.
- 9. V. Prasad and J. P. A. Ioannidis, "Evidence-based de-implementation for contradicted, unproven, and aspiring healthcare practices," Implementation Science. 2014.
- 10. J. Bonhoeffer et al., "Template protocol for clinical trials investigating vaccines-Focus on safety elements," Vaccine, 2013.